Report of Study Group II On the Optimization of Time Transfer Links

F. Arias, A. Bauch, J. Davis, T. Gotoh, M.Hosokawa, D. Matsakis, and D. Piester

Meetings of CCTF and Working Group on TAI September, 2006 Sevres, France

Outline

- Introduction
- Review of Uncertainty Analysis
 - Theory
 - Crossover Sites
 - Virtual Pivot
- Use of Redundant Links
 - GPS links under AV and CV
 - TWSTFT links
- Recommendations

Background

- Time Transfer for TAI achieved via
 - GPS multi-channel common view
 - GPS single-channel common view
 - GPS dual-frequency P3
 - Ku-band TWSTFT
 - X-band TWSTFT
 - Other means
- All-in-View (AV) currently not used

Study Groups

- At request of Patrizia Tavella, Chair of WG on TAI
- Study Group 1
 - Analyze advantages and disadvantages of two GPS techniques
 - All-in-View (AV)
 - Common View (CV)
- Study Group 2
 - Study means of linking clocks for TAI
 - Reducing uncertainties
 - Improving robustness
- Prepare recommendations for these meetings

Current Link Configuration

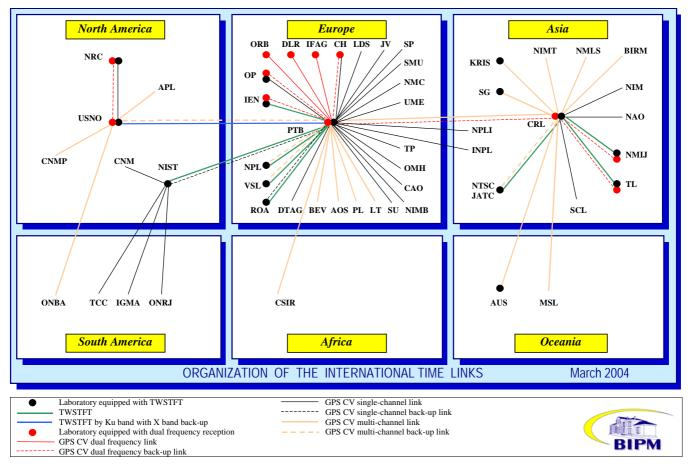


Fig. 2 The TAI/Circular T time links

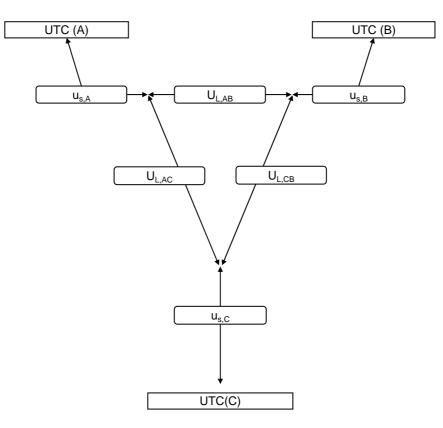
Two Definitions

- Pivot Site
 - A site linked to at least two other sites for TAI-Generation
- Crossover Site
 - A pivot site for which at least two of the links use different time transfer systems

Recent Work on Uncertainties

- Uncertainty is less for highly weighted labs
- Uncertainty is less for low-noise time-transfer systems
- Site-based and link-based Uncertainties have different impact
 - Site-based uncertainties affect only that site
 - Independent of topology
 - Not reduced by averaging redundant links
 - Act like link-based if two different time-transfer systems used at the site (crossover sites)
 - Link-based uncertainties affect all sites
 - Topology-dependent
 - Reduced by averaging redundant links

Site and Link-based Uncertainties



TWSTFT Uncertainties

- Mostly site-based
 - Delays in modems, up/down converters, amps, cables ...
- Link-based uncertainties due to
 - Slightly different frequencies in transcontinental links
 - Different spread-spectrum codes in different links
 - Reference and system instabilities between observations (times differ by a few minutes)
 - Multiplicative bandpass effects
 - link-dependent calibrations
- Closure studies: uncertainties=700 ps/sqrt(3)
 - Closure = signed sum of measured clock differences between 3 labs A, B, and C
 - Closure sum = (A-B) + (B-C) + (C-A)

GPS Uncertainties: Largely Site-based

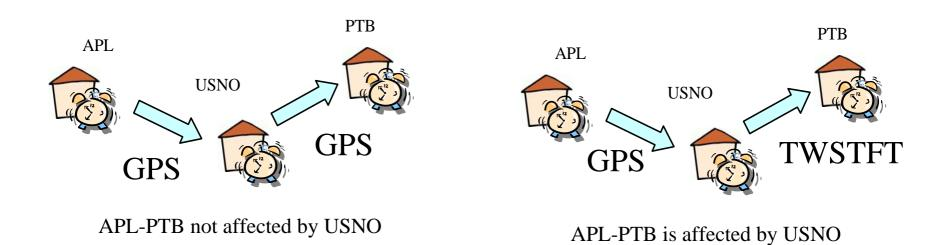
- Every uncertainty depends only upon site, or is global
 - Receiver instabilities
 - GPS or IGST instabilities for All-in-View
 - Ionosphere model errors (maps/Klobuchar)
 - Multipath
- Link-dependent uncertainties are generated by linkdependent sampling in time and az/el
 - Jiang and Petit, in BIPM TM132
 - CV closure uncertainties up to 1 ns/sqrt(3)
 - AV closure uncertainties 350 ps/sqrt(3)
- All calibration uncertainties (type B) are site-based

Link-based Uncertainties and Biases

- Effect on UTC-UTC(k) is topology-dependent
 - A bias "B" between GPS and TWSTFT at a crossover site forces all sites linked by GPS to be "B ns" off from those linked by TWSTFT
 - Biases up to 10 ns have been observed in the past
 - Uncertainties also propagate in a similar manner (rss)
- Raising the uncertainty assigned to a lab with a primary frequency standard could lower that standard's weight in steering EAL to TAI
 - Solution is to optimize EAL-generation

Problem area: "Crossover Sites"

- Different time-transfer systems for different links
- Site-based uncertainties become effectively linkbased



Link-based Noise is Worse Than Site-based

- Link-based noise propagates down a chain
- Site-based noise affects the lab only
 - Except when it is converted to link-based
 - As at crossover sites
- Example: assume all labs and links are identical and the links form a straight chain.
- Consider lab k at one end of the chain
 - Let U=uncertainty of UTC UTC(k), u=link uncertainties
 - If u is link-based, $U_{link}=u\sqrt{(2N-1)*(N-1)/(6N)}$
 - If u is site-based

$$U_{site} = u \sqrt{(N-1)/(2N)}$$

Ratio of above is

$$U_{link}/U_{site} = \sqrt{(2N-1)/3}$$

 For the current star-pattern and weights used by the BIPM to make TAI, but assuming equal link and site uncertainties, the difference would be 50%

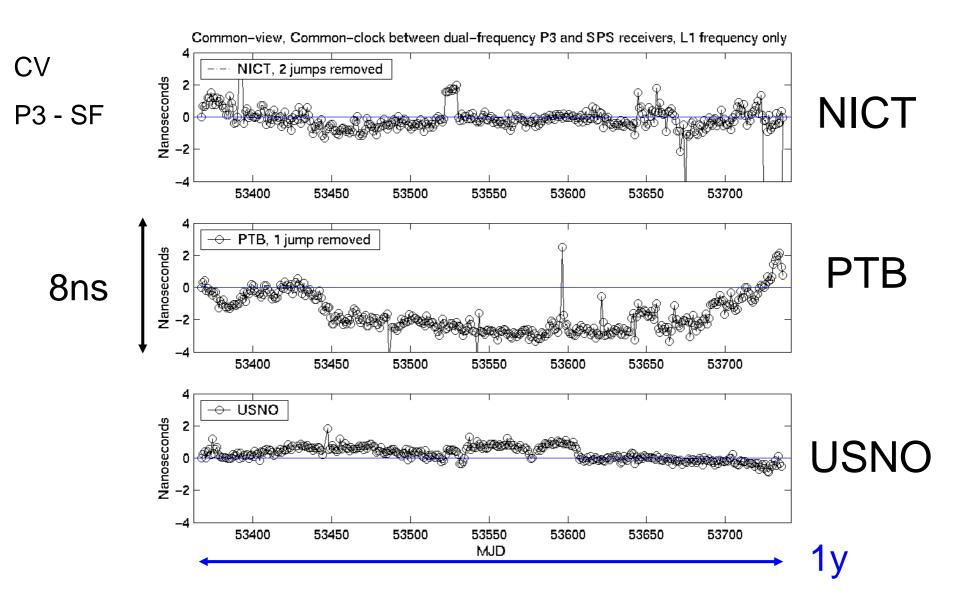
Virtual Pivots

- A pivot lab is linked to >1 lab in TAI generation
 - A virtual pivot is a pivot with zero weight
 - Could also use a reference timescale
 - GPST, IGRT, and IGST are examples
- TAI is largely insensitive to "site-based noise" in virtual pivot's timescale
 - Some would be converted to link-based if there are data gaps
 - In extreme case can generate A-B if even if Lab A and Lab B have no overlapping data
 - The Vondrak smoothing also creates link-based noise
- To the extent there is link-based noise, TAI would be degraded

Ideal Crossover Site

- At least two independent TWSTFT and >= 2 independent GPS systems
 - state-of-the-art
- Maser-based timing reference
- Environmental impact minimized
 - Low tempco components
 - Short exterior cabling
 - No obvious diurnals in the data
- Minimal multipath cable and az/el
- Monitoring of key components
 - Continuously monitored electronically
 - Human oversight and human hindsight

Recent GPS Receiver Variations



How to use multiple GPS receivers

- At a non-crossover site, use best one for TAI
 - Otherwise you create a crossover
 - Which adds link-based noise
 - Use ensemble to correct bias variations
- At a TWSTFT/GPS crossover site
 - It's irrelevant if TWSTFT delay varies
 - Using the best GPS receiver optimizes
 - But only if other receivers are used compute average reciever bias
- Special issues in comparisons between different receiver models are discussed in next slide

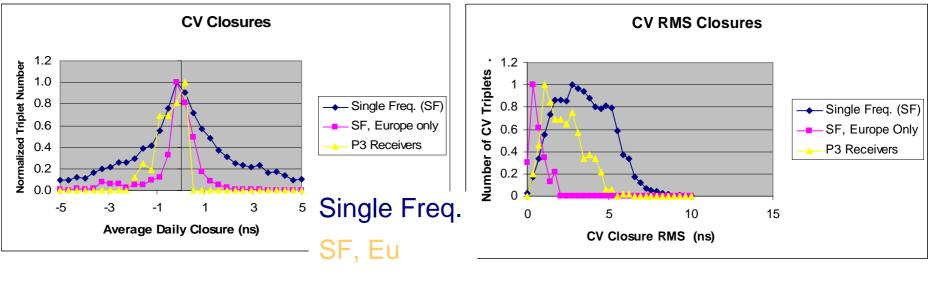
Using Redundancies

- How much do we gain by averaging redundant GPS CV links?
- How much we gain by averaging redundant GPS AV links?

(200 ps RMS at most – see Jiang and Petit)

- How much do we gain by averaging redundant TWSTFT links?
- What about reducing crossover site biases?

Benefits of Averaging CV

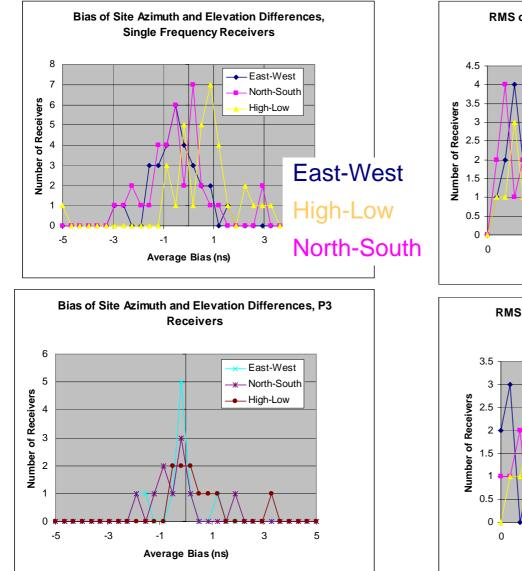


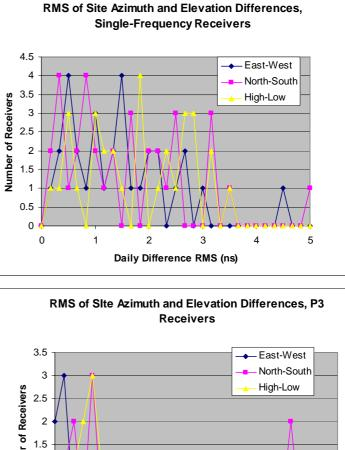
P3 receivers

CV's link-based noise is reduced

It exists because CV does not sample all sky angles equally

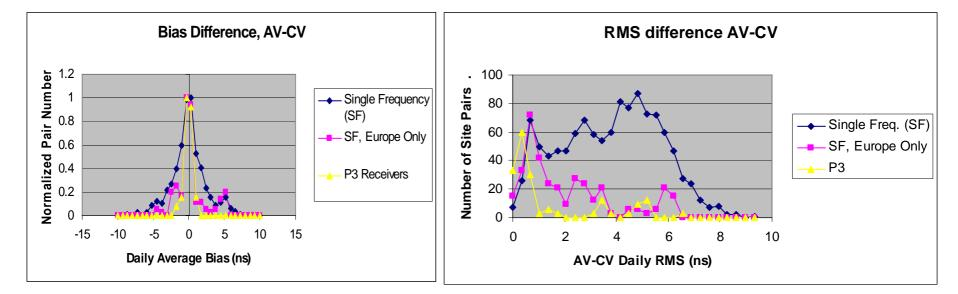
GPS and the Angle of Observation





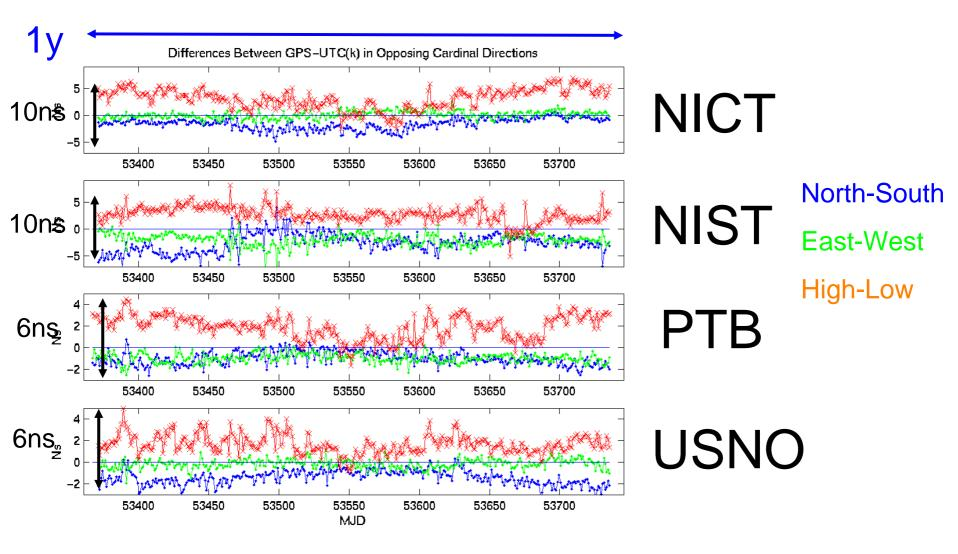
Daily Difference RMS (ns)

What about GPS AV and CV?

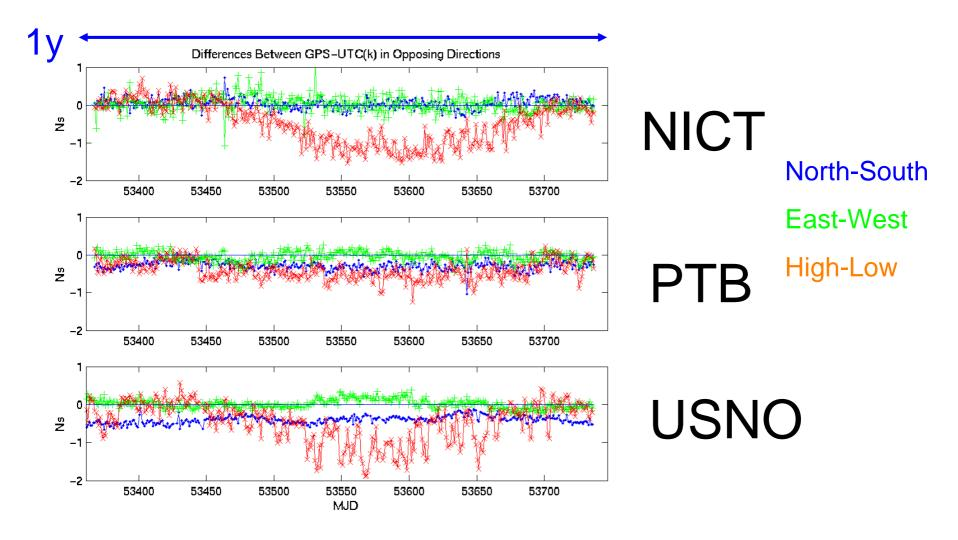


Longest links show largest differences

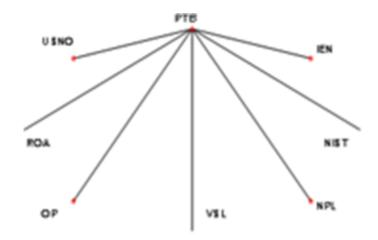
Directional Asymmetries in Data of Crossover Site Single Frequency Receivers Plot Vertical Scales: 16 ns

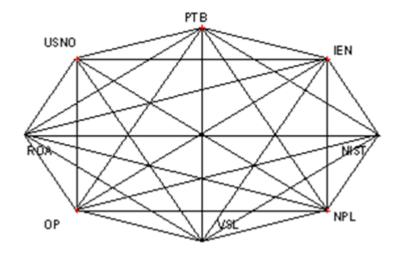


Directional Asymmetries in Data of Crossover Site Geodetic (P3) Receivers Plot vertical scales: 3 ns



TWSTFT Links

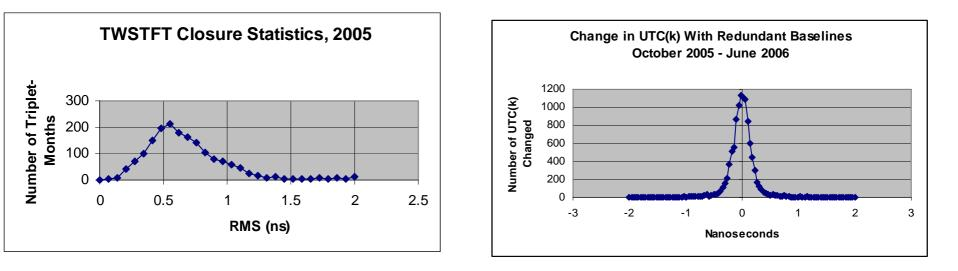




Minimal Set

Fully redundant

Fit is Consistent with Expectations



Conclusion: Benefit <400 ps

Redundancy and Crossovers

- Redundant TWSTFT and GPS links
 - Except for GPS CV, benefits of averaging are highly subnanosecond
 - It is one way to identify bad data
 - But that should be done before TAI generation
- If BIPM switches to AV, biases at crossover sites are only remaining bias issue

Crossover Biases

- Minimize number of crossover sites
 - Usually minimizes link-based noise
 - Lab and/or BIPM check with redundant receivers
 - Minimizes the effects of unremoved biases
- Ways to use redundant systems for bias identification/removal
 - Zero baseline CV at each lab
 - Double differences between GPS and TWSTFT
 - Average using network of sites
 - Could also do this to compute TAI
 - Drawback is complexity
 - Details follow

Least Squares Fit to Crossover Biases

- Bias between TWSTFT and GPS systems
 - One bias parameter per crossover site
 - Sum of bias parameters constrained to be 0
 - Possible extension: extra bias parameters if a crossover site has >2 independent systems
- Solution yields the link values that form input to ALGOS
- Could generalize to included redundant GPS CV links, etc.

Receiver-dependent Biases

 Correlator spacing, receiver filter bandwidth, and receiver transfer function can affect GPS biases

- Hegarty et al, PTTI 2004, pp. 307-318

- Same article in GPS World, January 2006
- Result in a satellite-dependent bias between receivers of different make.

– This must be accounted for.

Timing Group Delay and GPS Receivers

- Timing Group Delay is bias between the two GPS frequencies (L1 and L2)
 - It is broadcast by the satellites
 - Single-frequency receivers use it as part of the ionosphere correction
 - It is not yet consistent with the USNO absolute calibration of dual frequency receivers

– Shows as a 10 ns bias in GPS in Circular T

• May be a problem in P3 vs. single-frequency ionosphere-corrected data

SG II Recommendations

- Minimize number of crossover sites
 - Ensure data quality through redundancy
 - Biases between different receiver types can be significant
 - Best resolved in short baseline CV at each site
- Virtual pivots not recommended
 - They add some noise.
- All-in-View is recommended

 Consistency with calibration is one reason
- Use of redundant links not promising
 - Develop carrier phase GPS instead