# Recent activities of the neutron standardization at KRISS

# **Neutron Spectrometry with BSS**

## **Energy spectrum measurement of cosmic neutrons**

KRISS have constructed the multi-sphere system for the neutron spectrometry (Bonner Sphere spectrometer), manufactured by Centronic Ltd., UK. The Bonner Sphere set has 10 spheres of 3", 3.5", 4", 4.5", 5", 6", 7", 9", 10", and 12" diameter and originally designed by PTB, Braunschweig.

To extend the energy range for the neutron spectrometry, we have constructed the extended Bonner spheres with copper and lead shell included. The response matrix is calculated by using MCNPx (Fig. 1).

	Inner PE sphere	Metal shell		Outer PE shell	
	Diameter	material	Outer diameter	Outer diameter	
C3P5S6	3"	Pb	5"	6"	
C4P5S7	4"	Pb	5"	7"	
C4U5S7	4"	Cu	5"	7"	
C4P6S8	6"	Pb	6"	8"	



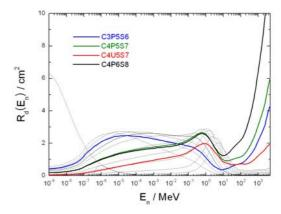


Figure 1 KRISS extended BSs and their response function

With the extended Bonner sphere set, we have measured the energy spectrum of cosmic neutrons in the site of KRISS for several months. The measurement position is at latitude 36.3916°, longitude 127.3690° and an altitude 142 m. Figure 2 shows the measured energy spectrum of cosmic neutrons.

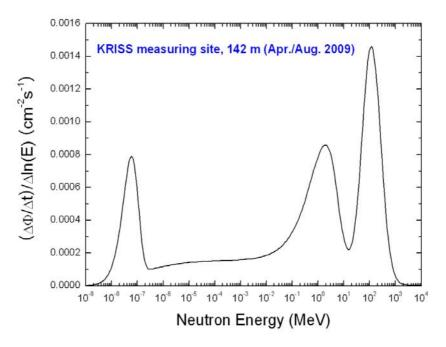


Figure 2 Cosmic neutron spectral fluence measured by KRISS-BS system

# **Neutron Spectrum Measurement at the underground**

With the extended BS system, we have measured the neutron spectrum at the underground laboratory in Korea. The underground lab was located in the pumped storage power plant in the east part of Korea (Figure 3). The minimum depth from the ground is  $\sim 700$  m.

The spectrum was measured for  $\sim$ 30 days. Figure 4 shows the pulse height spectrum of SP9 for  $^{241}$ Am-Be source as a reference and one obtained in the underground lab. Figure 5 shows the neutron energy spectrum measured in the underground lab. The total neuron fluence is  $0.242/\text{cm}^2/\text{h}$  which is about 1/143 compared to the ground.





Figure 3 Underground Laboratory constructed in YangYang pumped storage Power Plantg

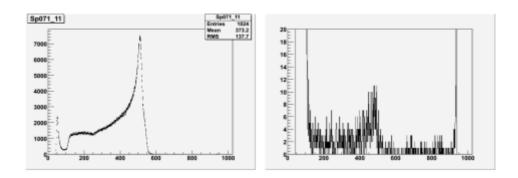


Figure 4 Pulse height spectrum of SP9 measured for <sup>241</sup>Am-Be source (left), one for the background neutron at YangYang (right)

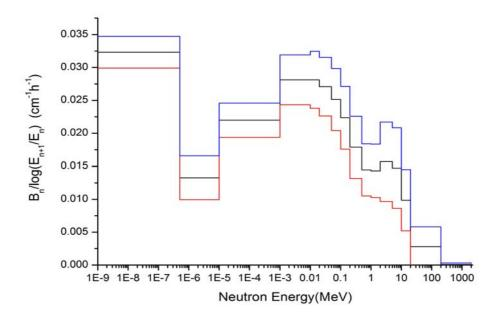


Figure 5 The neutron energy spectrum measured by BS at YangYang underground lab. The black histogram is the central value of the spectrum and the blue and red histogram represents the uncertainty of each bin (k = 1).

# <sup>197</sup>Au foil-based Bonner sphere system

We have constructed the activation foil-based Bonner sphere system with <sup>197</sup>Au foil and

KRISS Bonner spheres including the extended Bonner spheres for high energy neutrons. The response functions were calculated by using MCNPX and the response stabilities of the system were studied. The neutron incidence normal to the foil surface was sensitive to the foil position in Bonner sphere while the response of parallel or isotropic incidence was stable within 1%. Masses and responses have no linearity so the response matrix should be chosen properly with foil mass. We measured the spectral neutron fluence rate of <sup>252</sup>Cf and <sup>241</sup>AmBe sources at KRISS with both <sup>197</sup>Au foil-based Bonner spheres and SP9-based Bonner spheres. The results show that the neutron fluence rate and the ambient dose equivalent rate are well agreed within 2% and 4%, respectively.

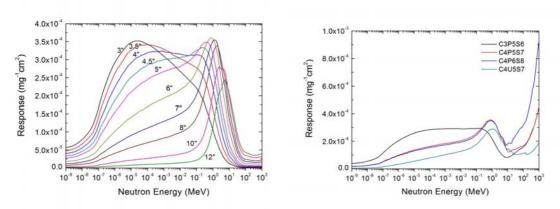


Figure 6 KRISS <sup>197</sup>Au foil-based Bonner sphere response function

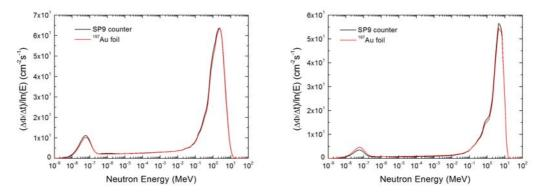


Figure 7 Unfolding results of <sup>252</sup>Cf (left) and <sup>241</sup>AmBe (right)

# **Neutron Metrology**

## Long counter for neutron fluence measurement

We have produced Long counter for neutron fluence measurement shown in Figure 8. Also, we calculated its response function and effective center. Figure 9 shows the

calculated efficiencies and effective centers for various neutron energies and also shows the measured ones for  $^{252}$ Cf and  $^{241}$ Am-Be.

Using the KRISS-LC, we performed fluence measurements for <sup>241</sup>Am-Be and <sup>252</sup>Cf sources and evaluated the neutron emission rate from the measured fluence rate. The emission rate evaluated by fluence measurement was in good agreement with its certified value.



Figure 8 Long counter constructed by KRISS

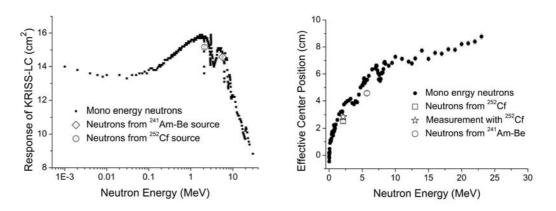


Figure 3 The response (left) and effective center (right) for each incident neutron energy.

Comparison between the fluence measurement using the KRISS-LC and the emission rate

measurement by using the manganese sulfate bath

Source	Count rate	Response	ф	$(r_c(cm))$	r <sub>s</sub> (cm)	Emission	Emission	Ratio
	(1/s)		$(1/(cm^2 \cdot s))$			rate (LC)	rate (Mn)	(1-Mn/LC)
<sup>241</sup> Am-	11.6	14.6	0.80	4.58	150	$2.40 \times 10^{5}$	$2.33 \times 10^{5}$	+2.9 %
Be	(2.4%)	(0.4%)	(2.4%)	(0.14)	150	(2.4 %)	(0.9 %)	+2.9 %
<sup>252</sup> Cf	2052.8	15.2	135	2.52	175	$5.36 \times 10^{7}$	$5.26 \times 10^{7}$	+1.9 %
	(0.4%)	(0.5%)	(0.6%)	(0.13)		(0.6 %)	(0.76 %)	
<sup>252</sup> Cf	29.41	15.2	1.94	2.52	150	$5.67 \times 10^{5}$	$5.82 \times 10^{5}$	-2.7 %
	(1.58%)	(0.5%)	(1.7%)	(0.13)		(1.7 %)	(0.69 %)	

## Neutron Emission rate measurement with Manganese sulphate bath

Manganese Sulfate Bath was installed at KRISS in 1988 and used as a primary standard for the absolute measurement of Neutron Emission rate of radionuclide neutron sources. The diameter of the bath is 125 cm and the volume of the bath is 1.0226 x 10<sup>6</sup> cm<sup>3</sup>. The aqueous solution of Manganese sulfate is circulated with the flow rate of ~10 cc/minute to the position of the gamma detector (NaI(Tl) crystal of 1.5" x 1.5"). The maintenance of Manganese sulphate bath is one of the most important tasks of KRISS. Table shows the chemical parameters measured at year 2004 and 2009, which are very stable for 5 years. Also, table shows the neutron emission rate of neutron sources measured at 2005 and 2009. The emission rates for both measurements are well agreed except for Cf252-II. Cf252-II is manufactured about 20 years ago, and it would be due to the <sup>250</sup>Cf (half life is 12.5 year) included in the Cf source.

	2004	2009	Difference	
Mn Concentration(g/g)	0.017 026 5 (0.16%)	0.017 128 (0.4%)	0.6%	
Density g/cm3	1.0459	1.044 12	0.17%	
N(H)/N(Mn)	341.44 (0.16%)	339.32 (0.4%)	0.6%	
# density of Mn N(Mn)	$1.952 \times 10^{20} (0.16\%)$	$1.960 \times 10^{20} (0.4\%)$	0.41%	
Measurement efficiency	$3.253 \times 10^{-4} (0.3\%)$	$3.169 \times 10^{-4} (0.3\%)$	2.58%	

	Neutron capture probability by <sup>55</sup> Mn		Neutron emission rate				
	Year 2004	Year 2009	2004	(old)	2009 (new)	1 - old/new	
			Ref. date: 2004. 4. 1.	Ref. date: 2009. 9. 1.	Ref. date: 2009. 9. 1.		
Cf252-I (M11)	0.1051	0.1057	$2.051 \times 10^{8} $ (0.60%)	$4.958 \times 10^7$ (0.74%)	$5.010 \times 10^7$ (0.63%)	1.03%	
Cf252-II (X.224)	0.1048	0.1055	$1.950 \times 10^6$ (0.62%)	4.714 ×10 <sup>5</sup> (0.76%)	$5.386 \times 10^5$ (0.62%)	12.5%	
AmBe-I (X.14)	0.1019	0.1025	$1.229 \times 10^7$ (0.61%)	$1.218 \times 10^{7}$ (0.61%)	$1.227 \times 10^7$ (0.63%)	0.74%	
AmBe-II (X.2)	0.1026	0.1032	$2.325 \times 10^5$ (0.76%)	$2.305 \times 10^5$ (0.76%)	$2.344 \times 10^5$ (0.98%)	1.66%	

### **Plans**

## 1. Bonner Sphere Spectrometer

We plan to measure the cosmic neutron spectrum at ~1000 m altitude. Also, we continue to establish the procedure of neutron spectrum with a passive BSS using gold foil.

### 2. Neutron Spectrometry with LSC(Liquid Scintillation Counter)

Because the energy resolution of BSS is very much limited, we are preparing LSC (liquid scintillation counter) system for the high resolution neutron spectrometry.

#### 3. Thermal neutron field

We are planning to construct the thermal neutron field with graphite pile and  $^{241}$ Am-Be source. We have already prepared about  $1.2 \times 1.2 \times 1.2 \times 1.2 \text{ m}^3$  of pure graphite and  $2^{241}$ Am-Be source of  $\sim 10^7 \text{ n/s}$ .

## 4. APMP comparison for the calibration of ambient dose equivalent meter

The protocol is under preparation for the APMP comparison for the calibration of ambient dose equivalent meter.

### **Staff Members**

Three research scientists and one research associate are fully involved for the neutron standardization.

- Hyeonseo Park, ph.D in Nuclear Physics
- Jung Ho Kim, ph.D in Nuclear Physics

- Kil-oung Choi, master in Chemistry
- Ji Yeon Gwak, master in Nuclear Physics

#### **Facilities**

#### - Radioactive neutron sources

two  $^{252}$ Cf source : the emission rates of  $\sim 2 \times 10^7$  n/s and  $\sim 2 \times 10^5$  n/s three  $^{241}$ Am-Be source : the emission rate of two  $\sim 1.2 \times 10^7$  n/s, and  $\sim 2 \times 10^5$  n/s

- Low background neutron irradiation room: size of 6.7 x 7.6 x 6.4 m<sup>3</sup>
- Manganese Sulphate Bath system for neutron emission rate measurement
- Bonner sphere system with 10 PE spheres
- 4 extended Bonner spheres with Pb and Cu shells
- Neutron detectors

Long counter with one He-3 proportional counter and one BF<sub>3</sub> proportional counter

three REM counter(two EG&G Ortec LB123 and one Studsvik 2002A),

two H<sub>2</sub> proportional counter

Liquid scintillation detector (BC501a)

two BF<sub>3</sub> proportional counter

### **Publications and Communications**

#### International

- "Calibration of neutron personal dosimeters in a realistically simulated neutron irradiation room", J.H. Kim, H. Park, K.-O. Choi, Radiation Measurements, 45, pp1544-1547, 2010.
- "Coincidence measurement of the weak decay of \$^{12}\_{\Lambda}\$ C and the three-body weak decay process(J-PARC 50GeV PS E18)", M.Kim, S.Ajimura, K.Aoki, A.Banu, H.Bhang, T.Fukuda, O.Hashimoto, J.I.Hwang, S.Kameoka, B.H.Kang, E.Kim, J.H.Kim, T.Maruta, Y.Miura, Y.Miyake, T.Nagae, M.Nakamura, S.N.Nakamura, H.Noumi, S.Okada, Y. Okayasu, H.Outa, H.Park, P.K.Saha, Y.Sato, M.Sekimoto, T.Takahashi, H.Tamura, K. Tanida, A.Toyoda, K.Tshoo, K.Tsukada, T.Watanabe, H.J.Yim, Nucl. Phys. A 835, pp434-438, 2010.
- "Neutron Spectrometer with a Capture-Gated Liquid Scintillator", J.H. Kim, H. Park, K.-O. Choi, Jour. Korean Phys. Soc., 56, pp34-41, 2010.
- "Neutron Spectra at the workplace of Korean Nuclear Power Plant with Bonner

- Sphere Spectrometer", H.Park, J.H. Kim, K.-O. Choi, 11<sup>th</sup> Neutron and Ion Dosimetry symposium(NEUDOS11), Cape Town, South Africa, 12-16 October 2009.
- "Response Calculations of the neutron ambient dosimeters", Jungho Kim, Hyeonseo Park, Kil-Oung Choi, The Fifth International Symposium on Radiation Safety and Detection Technology(ISORD-5), Kitakyushu, Japan, 15-17 July 2009.
- "Development of the multi-shell Bonner Spheres and their response functions", Jungho Kim, Hyeonseo Park, Kil-Oung Choi, The Fifth International Symposium on Radiation Safety and Detection Technology(ISORD-5), Kitakyushu, Japan, 15-17 July 2009.
- "Long Counter and its application for the calibration of the neutron irradiators", Hyeonseo Park, Jungho Kim, Kil-Oung Choi, The Fifth International Symposium on Radiation Safety and Detection Technology(ISORD-5), Kitakyushu, Japan, 15-17 July 2009.
- "Three-Body Nonmesonic Weak Decay of the <sup>12</sup><sub>Λ</sub>C Hypernucleus", M.Kim, S.Ajimura, K.Aoki, A.Banu, H.Bhang, T.Fukuda, O.Hashimoto, J.I.Hwang, S.Kameoka, B.H.Kang, E.Kim, J.H.Kim, T.Maruta, Y.Miura, Y.Miyake, T.Nagae, M.Nakamura, S.N.Nakamura, H.Noumi, S.Okada, Y. Okayasu, H.Outa, H.Park, P.K.Saha, Y.Sato, M.Sekimoto, T.Takahashi, H.Tamura, K. Tanida, A.Toyoda, K.Tshoo, K.Tsukada, T.Watanabe, H.J.Yim, Phys. Rev. Lett., 103, 182502, 2009.
- "Mechanisms of the nonmesonic weak decay of Λ hypernuclei and the three body process", M.Kim, S.Ajimura, K.Aoki, A.Banu, H.Bhang, T.Fukuda, O.Hashimoto, J.I.Hwang, S.Kameoka, B.H.Kang, E.Kim, J.H.Kim, T.Maruta, Y.Miura, Y.Miyake, T.Nagae, M.Nakamura, S.N.Nakamura, H.Noumi, S.Okada, Y. Okayasu, H.Outa, H.Park, P.K.Saha, Y.Sato, M.Sekimoto, T.Takahashi, H.Tamura, K. Tanida, A.Toyoda, K.Tshoo, K.Tsukada, T.Watanabe, H.J.Yim, Modern Phys. Lett. A, 24, pp1023-1026, 2009.
- "The Determination of Neutron Dose for Accelerator-Produced Neutrons by Using a Bonner Sphere Spectrometer", J.H. Kim, H. Park, K.O. Choi, Journal of Nuclear Science and Technology, Supp.5, pp294-297, 2008.
- "Neutron Spectrum Measurement at the Workplace of Nuclear Power Plant with Bonner Sphere Spectrometer", H. Park, J.H. Kim, K.O. Choi, Journal of Nuclear Science and Technology, Supp.5, pp298-301, 2008.
- "Calibration Procedure for a neutron monitor at energies below 20MeV", A. Ohrn, J. Blomgre, H. Park, S. Khurana, R. Nolte, D. Schmidt, K. Wilhelm, Nuclear Instruments and Methods A592, pp405-413, 2008..
- "A Monitor for Neutron Flux Measurements up to 20 MeV", , A. Ohrn, J. Blomgre, H.

- Park, S. Khurana, R. Nolte, D. Schmidt, Radiation Proctection Dosimetry, 124, pp394-397, 2007.
- "Neutron Calibration Facility with Radioactive neutron Sources at KRISS", H. Park, J.H. Kim, K.O. Choi, Radiation Proctection Dosimetry, 124, pp159-162, 2007.
- "Neutron Dosimetry at the Workplace Field with Neutron Spectroscopy", H. Park, J.H. Kim, K.O. Choi, *Proceedings of Inernational symposium on radiation safety management*, November 7-9, 2007, Daejeon, Korea.
- "Calibration of neutron personal dosimeters in the realistic case", J.H. Kim, J.H. Kim, K.O. Choi, *Proceedings of Inernational symposium on radiation safety management*, November 7-9, 2007, Daejeon, Korea.
- "Development of low-background CsI(Tl) crystals for WIMP search", H.S.Lee, H.Bhang, I.S.Hahn, M.J.Hwang, H.J.Kim, S.C.Kim, S.K.Kim, S.Y.Kim, T.Y.Kim, Y.D.Kim, J.W.Kwak, Y.J.Kwon, J.Lee, J.I.Lee, M.J.Lee, J.Li, S.S.Myung, H.Park, J.J.Zhu, Nucl. Instrum. Meth. A571, pp644-650, 2007.
- "Neutron calibration facility with radioactive neutron sources at KRISS", H. Park, J.H. Kim, K.O. Choi, *Tenth Symposium on Neutron Dosimetry (NEUDOS10)*, June 12-16, 2006, Uppsala, Sweden.
- "First limit on WIMP cross section with low background CsI(Tl) crystal detector", H.S.Lee, H.Bhang, J.H.Choi, I.S.Hahn, D.He, M.J.Hwang, H.J.Kim, S.C.Kim, S.K.Kim, S.Y. Kim, T.Y.Kim, Y.D.Kim, J.W.Kwak, Y.J.Kwon, J.Lee, J.H.Lee, J.I.Lee, M.J.Lee, J.Li, S.S.My ung, H.Park, H.Y.Yang, J.J.Zhu, Phys. Lett. B 633, pp201-208, 2006.
- "Development of a Respirator to Protection against Gaseous Tritium used for a Pressurized Heavy Water Reactor and Evaluation of its Performance", K.-O.Choi, H.Park, H.G.Kim, Canadian Radiation Protection Association and Campus Radiation Safety Officers Conference 2005, Canada, 2005.
- "The Measurement of Neutron spectral fluence with Bonner Sphere spectrometer for the dosimetric purpose", H.Park, J.H.Kim, K.-O. Choi, *Proceedings of Inernational symposium on radiation safety management*, November 2-4, 2005, Daejeon, Korea.
- "Monte Carlo calculation of the efficiency calibration curve for a HPGE detector", K.H.Ahn, J.K.Chun, J.M.Lee, K.B.Kee, H.Park, C.Y.Lee, *NMIJ-BIPM Workshop on the impact of Information Technology in Metrology*, May 16,18-20, 2005, Tsukuba, Japan.
- "Inhibition of <sup>137</sup>Cs contamination in cesium iodide", Y.D.Kim, I.S.Hahn, M.J.Hwang, LiJin, W.G.Kang, H.J.Kim, S.C.Kim, S.K.Kim, T.Y.Kim, J.W.Kwak, Y.J.Kwon, E.K.Lee, H.S.Lee, J.I.Lee, M.J.Lee, S.S.Myung, H.Park, A.Schiedt, H.Y.Yang, J.J.Zhu, Nucl. Instrum. Meth. A552, pp456-462, 2005.
- "Absolute Measurement of the Neutron Emission Rate with a Manganese Sulphate

- Bath System", H.Park, K.-O.Choi, J.M.Lee, K.B.Lee, M.S.Hahn, M.Kralik, Jour. Korean Phys. Soc., 47, pp603-609, 2005.
- "Activation Cross Section Measurements of 16O(n,3He)14C and 16O(n,t)14N above neutron Thrsholds up to 18.1 MeV", J.H.Park, C.S.Lee, Y.K.Kwon, J.H.Lee, J.Y.Kim, K.B.Lee, H.Park, Jour. Korean Phys. Soc., 47, pp23-27, 2005.
- "A Monte-Carlo Intranuclear Cascade Calculation for the Propagation of Energetic Nucleons in the Nucleus", M.J.Kim, H.Bhang, J.H.Kim, Y.D.Kim, H.Park, J.Chang, Jour. Korean Phys. Soc., 46, pp805-812, 2005.
- "Development of a Polyethylene Proportional Counter and Cf-252 Neutron Absorbed Dose Measurement", K.-O. Choi et al, International Sym. on Radiation Safety and Detection Technology, 2003, Tsukuba, Japan.
- "An Experience in the KRISS Cf-252 Source Calibration for Its Neutron Emission Rate Measurement", K.O.Choi et al, American Nuclear Society 2002 Annual Meeting.
- "CARE for NPPs in Korea and RMS of NPPs in Illinois, USA", S.T. Hwang, "2000 U.S.-Korea Conference (UKC) on Science, Technology, Entrepreneurship, and Leadership", 2000.
- "Correction equations of coincidence summing using <sup>75</sup>Se radionuclide in the efficiency of HPGe detector", Y. Lee et al, Jour. of Radioanalytical and Nuclear Chemistry, 242 (1999) 105.
- "Impurity correction factor of  $MnSO_4$  compound for the determination of neutron emission rate on the manganese bath method", K.-O. Choi et al, Jour. of radioanalytical and Nuclear Chemistry, 239 (1999) 605.
- "Impurity Correction factor on MnSo4 compound for the determination of neutron emission rate on the manganese bath method", K. O. Choi et al, Aisa-Pacific Symposium on Radiochemistry '97 and 41st Symposium on Radiochemistry, 1997.
- "Simulation of Prompt Gamma-ray Activation Analysis for the Determination of NaCl Concentration in concerts", W.S.Kim Proceed. the 5th Asian Symposium on research Reactors, 1 (1996)355.
- "Collisional processes in muon catalyzed fusion as studied by the classical collision theory", G. P. Lee et al, Jour. of Radioanalytical & nuclear chemistry, 178(1994)121
- "Neutron Depth Profiling:Overview and Description of NIST Facilities", R. G. Downing et al, Jour. of Research of NIST 98 (1993) 109.
- "The New Cold Neutron Depth Profiling Instrument At NIST" G.P. Lee et al, Jour. of radioanalytical and Nuclear chemistry 160 (1992) 315.
- "Ion Beam Induced Emissions from Solid Europium Compounds", G.P. Lee et al, J. of radioanalytical and nuclear chemistry articles, 160 (1992) 203.

- "Spectroscopic studies of Sb3<sup>+</sup> color centers in alkali halide single crystals", K.O. Choi, Jour. Chem. Phys. 94 (1991) 6420.
- "Determination of the Leachability Index of <sup>137</sup>Cs from Cement Solidified Radioactive Waste", E.H. Hwang et al, Jour. of Radioanalytical & Nuclear Chem. 140 (1990) 155.
- "Determination of the Ratio of the Hydrogen and Manganese Absorption Cross Sections by the Manganese Bath Technique", S.T. Hwang et al, Jour. of Radioanalytical and Nuclear Chem. 139 (1990) 37.
- "An Experience in the KRISS Cf-252 Source Calibration for Its Neutron Emission Rate Measurement", S.T. Hwang, Transactions of the American Nuclear Society, 60(1989)378.
- "Absolute neutron emission rate measurement of a <sup>252</sup>Cf source by the manganese sulfate bath method", S.T. Hwang et al, Nucl. Instrum. and Meth. A273 (1988) 381.
- "Measurement of Neutron Emission Rate of Cf-252 Source by the Comparative", S.T. Hwang, Japanese Radiation 13(1987)138.
- "Saturation Manganese Activity Measurement by Circulated Manganse Sulphate Bath Technique", S.T. Hwang, 32nd Health physics soc. salt lake city, 1987.

#### Domestic

- "Neutron Spectrometry and its Application for Radiation Protection", H. Park, J.H. Kim, K.O. Choi, Bulletin of the Korean Physical Society, 26/1, p67, 2008.
- "Neutron Spectrometry with Bonner sphere system at nuclear power plant", J.H.Kim, H.Park, K.-O.Choi, Bulletin of the Korean Physical Society, 23/2, p404, 2005
- "Standardization of Mn-56 for the Neutron Emission Rate Standardization", J.M.Lee, J.S.Seo, K.B.Lee, T.S.Park, H.Park, Bulletin of Korean Physical Society, 23/1, p301, 2005.
- "Neutron Response Function of H2 Filled Sperical Proportional counter", H. Park, Bulletin of the Korean Physical Society, 23/2, p475, 2005.
- "Neutron Spectrometry with Bonner sphere system at nuclear power plant", J.H.Kim, H.Park, K.-O.Choi, Bulletin of the Korean Physical Society, 23/2, p404, 2005
- "Neutron spectroscopy to Cf-252 and D2Omoderated Cf-252 sources measured by means of a Bonner sphere spectrometry", K. O. Choi et al, Bulletin of KOREAN PHYS SOC 22(2004)374.
- "Study of Characteristics of BC501a neutron detectors using Cf-252 neutron source", H. Park et al, Bulletin of the Korean Physical Society, 21(2003)359.
- "Advanced Technology Trends in Development of Land-Mine Detection Systems",

- S.T. Hwang, J. of the Korean nuclear society 33(2001)349.
- "The anisotropy measurement of 241Am-Be source", K-O Choi, Bulletin of the Korean Physical Society 19(2000)306.
- "NOAA's Response Plan for Nuclear Emergencies", S.T. Hwang, The proceedings of the conference of Korean Association for the radiation protection, 25(2000) 115.
- "Measurement of 252Cf fission neutron spectrum by means of a 3He semiconductor spectrometer", K. O. Choi et al, Korean Physical Society, 1996.
- "Calculation of the response function for 3He sandwich-type silicon surface-barrier detector", W. S. Kim, Bulletin of the Korean Physical Society 14(1996).
- "Simulation of optimum neutron field for Na(n,r)24Na reaction", W.S. Kim, Bulletin of the Korean Physical Society, 13(1995)2.
- "Calculation of the an-isotropic factor of 252Cf neutron source", W.S. Kim et al, J. of Korean Nuclear Society, 1994.
- "A MCNP response test of 5"x5" Bc501 liquid scintillator", W.S. Kim et al, Korean Physical Society, 1994.
- "Gamma Spectroscopy for the thermal neutron capture nuclear reaction", W.S. Kim, J. of Korean Society of Analytical Science, 20 (1994).
- "Neutron fluence measurement with Long counter", K. O. Choi, Korean Society of Analytical Science, 1993.
- "Characteristics of 6Li neutron spectrometer", S.H. Choi et al, J. of Korean Society of Analytical Science, 5 (1992) 57.
- "<sup>10</sup>B Surface Contamination for CdTe by the Cold Neutron Depth Profiling Technique", S.T. Hwang, J. of Korean Society of Analytical Science, 4 (1991) 241.
- "Neutron measurement using 3He neutron spectrometer", G.P Lee et al, J. of Korean Society of Analytical Science, 4 (1991) 69.
- "Standard Neutron Irradiation Facility for Calibration of Radiation Protection Instruments by Radioactive Neutron Sources", K.-O. Choi, The proceedings of the conference of Korean Association for the radiation protection, 14(1989)70.
- "Radioactive Neutron Source Calibration at the Korea Standards Research Institute", S.
- T. Hwang, The proceedings of the conference of Korean Association for the radiation protection, 10(1985) 67.