# Final report, Ongoing Key Comparison BIPM.QM-K1, Ozone at ambient level, comparison with CHMI, (September 2017)

Joële Viallon<sup>1\*</sup>, Philippe Moussay<sup>1</sup>, Faraz Idrees<sup>1</sup>, Robert Wielgosz<sup>1</sup>, Jan Šilhavý<sup>2</sup>, Miroslav Vokoun<sup>2</sup>,

#### **Abstract**

As part of the ongoing key comparison BIPM.QM-K1, a comparison has been performed between the ozone national standard of the Czech Republic maintained by the Czech Hydrometeorological Institute (CHMI) and the common reference standard of the key comparison, maintained by the Bureau International des Poids et Mesures (BIPM). The instruments have been compared over a nominal ozone amount-of-substance fraction range from 0 nmol/mol to 500 nmol/mol.

#### Contents:

1. Field	2
2. Subject	2
3. Participants	2
4. Organizing body	2
5. Rationale	2
6. TERMS AND DEFINITIONS	2
7. MEASUREMENT SCHEDULE	2
8. MEASUREMENT PROTOCOL	3
9. REPORTING MEASUREMENT RESULTS	4
10. POST COMPARISON CALCULATION	4
11. DEVIATIONS FROM THE COMPARISON PROTOCOL	4
12. MEASUREMENT STANDARDS	4
13. MEASUREMENT RESULTS AND UNCERTAINTIES	8
14. ANALYSIS OF THE MEASUREMENT RESULTS BY GENERALISED LEAST-SQUARE REGRESSION	8
15. DEGREES OF EQUIVALENCE	8
16. HISTORY OF COMPARISONS BETWEEN BIPM SRP27, SRP28 AND CHMI SRP17	10
17. SUMMARY OF PREVIOUS COMPARISONS INCLUDED IN BIPM.QM-K1	11
18. CONCLUSION	11
19. References	11

<sup>&</sup>lt;sup>1</sup> BIPM (Bureau International des Poids et Mesures), Pavillon de Breteuil, F-92312 Sèvres, France

<sup>&</sup>lt;sup>2</sup> CHMI (Czech Hydrometeorological Institute ), Na Sabatce 17, 143 06 Praha 4, Czech Republic

<sup>\*</sup> Author for correspondence. E-mail <u>jviallon@bipm.org</u>, Tel: +33 1 45 07 62 70, Fax: +33 1 45 07 20 21.

#### 1. Field

Amount of substance.

#### 2. Subject

Comparison of reference measurement standards for ozone at ambient level.

#### 3. Participants

BIPM.QM-K1 is an ongoing key comparison, which is structured as an ongoing series of bilateral comparisons. The results of the comparison with the Czech Hydrometeorological Institute (CHMI) are reported here.

#### 4. Organizing body

**BIPM** 

#### 5. Rationale

The ongoing key comparison BIPM.QM-K1 has been running since January 2007. It follows the pilot study CCQM-P28 that included 23 participants and was preformed between July 2003 and February 2005 [1]. It is aimed at evaluating the degree of equivalence of ozone photometers that are maintained as national standards, or as primary standards within international networks for ambient ozone measurements. The reference value is determined using the NIST Standard Reference Photometer (BIPM-SRP27) maintained by the BIPM as a common reference.

#### 6. Terms and definitions

- $x_{\text{nom}}$ : nominal ozone amount-of-substance fraction in dry air furnished by the ozone generator
- $x_{A,i}$ : ith measurement of the nominal value  $x_{nom}$  by the photometer A.
- $\bar{x}_A$ : the mean of N measurements of the nominal value  $x_{nom}$  measured by the photometer A:  $\overline{x}_{A} = \frac{1}{N} \sum_{i=1}^{N} x_{A,i}$
- $s_A$ : standard deviation of N measurements of the nominal value  $x_{nom}$  measured by the photometer A :  $s_{A}^{2} = \frac{1}{N-1} \sum_{i=1}^{N} (x_{A,i} - \overline{x}_{A})^{2}$
- The result of the linear regression fit performed between two sets of data measured by the photometers A and B during a comparison is written:  $x_A = a_{A,B}x_B + b_{A,B}$ . With this notation, the photometer A is compared against the photometer B.  $a_{A,B}$  is dimensionless and  $b_{A,B}$  is expressed in units of nmol/mol.

#### 7. Measurement schedule

The key comparison BIPM.QM-K1 was initially organised in 2 years cycles. The 2007-2008 round, the results of which were published in the Key Comparison Database of the BIPM, included 16 participants. The second round of BIPM.QM-K1 started in March 2009 for a period of 4 years, following the decision of the CCQM/GAWG to reduce the repeat frequency of bilateral comparisons. Measurements reported in this report were performed on 20 September 2017 at the BIPM.

#### 8. Measurement protocol

The comparison protocol is summarized in this section. The complete version can be found on the BIPM website (http://www.bipm.org/utils/en/pdf/BIPM.QM-K1\_protocol.pdf).

This comparison was performed following protocol A, corresponding to a direct comparison between the CHMI national standard SRP17 and the common reference standard BIPM-SRP27 maintained at the BIPM. A comparison between two (or more) ozone photometers consists of producing ozone-air mixtures at different amount-of-substance fractions over the required range, and measuring these with the photometers.

#### 8.1. Ozone generation

The same source of purified air is used for all the ozone photometers being compared. This air is used to provide reference air as well as the ozone-air mixture to each ozone photometer. Ambient air is used as the source for reference air. The air is compressed with an oil-free compressor, dried and scrubbed with a commercial purification system so that the amount-ofsubstance fractions of ozone and nitrogen oxides remaining in the air are below detectable limits. The relative humidity of the reference air is monitored and the amount-of-substance fraction of water in air typically is below 3 µmol/mol. The amount-of-substance fraction of volatile organic hydrocarbons in the reference air was measured (November 2002), with no amount-of-substance fraction of any detected component exceeding 1 nmol/mol.

A common dual external manifold in Pyrex is used to furnish the necessary flows of reference air and ozone-air mixtures to the ozone photometers. The two columns of this manifold are vented to atmospheric pressure.

#### 8.2. Comparison procedure

Prior to the comparison, all the instruments were switched on and allowed to stabilise for at least 8 hours. The pressure and temperature measurement systems of the instruments were checked at this time. If any adjustments were required, these were noted. For this comparison, no adjustments were necessary.

One comparison run includes 10 different amount-of-substance fractions distributed to cover the range, together with the measurement of zero reference air at the beginning and end of each run. The nominal amount-of-substance fractions were measured in a sequence imposed by the protocol (0, 220, 80, 420, 120, 320, 30, 370, 170, 500, 270, and 0) nmol/mol. Each of these points is an average of 10 single measurements.

For each nominal value of the ozone amount-of-substance fraction  $x_{nom}$  furnished by the ozone generator, the standard deviation  $s_{SRP27}$  on the set of 10 consecutive measurements  $x_{SRP27,i}$  recorded by BIPM-SRP27 was calculated. The measurement results were considered as valid if  $s_{SRP27}$  was less than 1 nmol/mol, which ensures that the photometers were measuring a stable ozone concentration. If not, another series of 10 consecutive measurements was performed.

#### 8.3. Comparison repeatability

The comparison procedure was repeated three times to evaluate its repeatability. The participant and the BIPM commonly decided when both instruments were stable enough to start recording a set of measurement results to be considered as the official comparison results.

#### 8.4. SRP27 stability check

A second ozone reference standard, BIPM-SRP28, was included in the comparison to verify its agreement with BIPM-SRP27 and thus follow its stability over the period of the ongoing key comparison.

#### 9. Reporting measurement results

The participant and the BIPM staff reported the measurement results in the result form BIPM.QM-K1-R1 provided by the BIPM and available on the BIPM website. It includes details on the comparison conditions, measurement results and associated uncertainties, as well as the standard deviation for each series of 10 ozone amount-of-substance fractions measured by the participant's standard and the common reference standard. The completed form BIPM.QM-K1-R1-CHMI-17 is given in Appendix 1.

#### 10. Post comparison calculation

All calculations were performed by the BIPM using the form BIPM.QM-K1-R1. It includes the two degrees of equivalence that are reported as comparison results in the Appendix B of the BIPM KCDB (key comparison database). Additionally, the degrees of equivalence at all nominal ozone amount-of-substance fractions are reported in the same form, as well as the linear relationship between the participant standard and the common reference standard.

#### 11. Deviations from the comparison protocol

In this comparison, there was no deviation from the protocol.

#### 12. Measurement standards

The instruments maintained by the BIPM and by the CHMI are Standard Reference Photometers (SRP) built by the NIST. More details on the NIST SRP principle and its capabilities can be found in [2]. The following section describes briefly the instruments' measurement principle and their uncertainty budgets.

#### 12.1. Measurement equation of a NIST SRP

The measurement of the ozone amount-of-substance fraction by an SRP is based on the absorption of radiation at 253.7 nm by ozonized air in the gas cells of the instrument. One particularity of the instrument design is the use of two gas cells to overcome the instability of the light source. The measurement equation is derived from the Beer-Lambert and ideal gas laws. The number concentration (*C*) of ozone is calculated from:

$$C = \frac{-1}{2\sigma L_{\text{opt}}} \frac{T}{T_{\text{std}}} \frac{P_{\text{std}}}{P} \ln(D)$$
 (1)

where

is the absorption cross-section of ozone at 253.7 nm under standard conditions of temperature and pressure,  $1.1476 \times 10^{-17}$  cm<sup>2</sup>/molecule [3].

 $L_{
m opt}$ is the mean optical path length of the two cells;

is the measured temperature of the cells;

is the standard temperature (273.15 K);  $T_{\rm std}$ 

P is the measured pressure of the cells;

is the standard pressure (101.325 kPa);

is the product of transmittances of two cells, with the transmittance  $(T_r)$  of one cell defined as

$$T_{\rm r} = \frac{I_{\rm ozone}}{I_{\rm oir}} \tag{2}$$

where

 $I_{\text{ozone}}$  is the UV radiation intensity measured from the cell when containing ozonized air,

 $I_{air}$ is the UV radiation intensity measured from the cell when containing pure air (also called reference or zero air).

Using the ideal gas law equation (1) can be recast in order to express the measurement results as a amount-of-substance fraction (x) of ozone in air:

$$x = \frac{-1}{2\sigma L_{\text{opt}}} \frac{T}{P} \frac{R}{N_A} \ln(D)$$
 (3)

where

is the Avogadro constant,  $6.022142 \times 10^{23} \text{ mol}^{-1}$ , and is the gas constant,  $8.314472 \text{ J mol}^{-1} \text{ K}^{-1}$ 

R

The formulation implemented in the SRP software is:

$$x = \frac{-1}{2\alpha_{\rm x}L_{\rm opt}} \frac{T}{T_{\rm std}} \frac{P_{\rm std}}{P} \ln(D)$$
 (4)

where

is the linear absorption coefficient at standard conditions, expressed in cm<sup>-1</sup>, linked  $\alpha_{\rm x}$ to the absorption cross-section with the relation:

$$\alpha_{\rm x} = \sigma \frac{N_{\rm A}}{R} \frac{P_{\rm std}}{T_{\rm std}} \tag{5}$$

#### 12.2. Absorption cross-section for ozone

The linear absorption coefficient under standard conditions  $\alpha_x$  used within the SRP software algorithm is 308.32 cm<sup>-1</sup>. This corresponds to a value for the absorption cross section  $\sigma$  of  $1.1476 \times 10^{-17}$  cm<sup>2</sup>/molecule, rather than the more often quoted  $1.147 \times 10^{-17}$  cm<sup>2</sup>/molecule. In the comparison of two SRP instruments, the absorption cross-section can be considered to have a conventional value and its uncertainty can be set to zero. However, in the comparison of different methods or when considering the complete uncertainty budget of the method the uncertainty of the absorption cross-section should be taken into account. A consensus value of 2.12 % at a 95 % level of confidence for the uncertainty of the absorption cross-section has been proposed by the BIPM and the NIST in a recent publication [4].

#### 12.3. Condition of the BIPM SRPs

Compared to the original design described in [2], SRP27 and SRP28 have been modified to deal with two biases revealed by the study conducted by the BIPM and the NIST [4]. In 2009, an "SRP upgrade kit" was installed in the instruments, as described in the report [5].

#### 12.4. Uncertainty budget of the common reference BIPM-SRP27

The uncertainty budget for the ozone amount-of-substance fraction in dry air (x) measured by the instruments BIPM-SRP27 and BIPM-SRP28 in the range from 0 nmol/mol to 500 nmol/mol is given in Table 1.

Table 1: Uncertainty budget for the SRPs maintained by the BIPM

		Uncertainty $u(y)$				contribution	
Component (y)	Source	Distribution	Standard Uncertainty	Combined standard uncertainty $u(y)$	$c_i = \frac{\partial x}{\partial y}$	to $u(x)$ $ c_i  \cdot u(y)$ nmol/mol	
O-4'1 D-4b	Measurement scale	Rectangular	0.0006 cm		x		
Optical Path $L_{ m opt}$	Repeatability	Normal	0.01 cm	0.52 cm	$-rac{x}{L_{ ext{opt}}}$	$2.89 \times 10^{-3} x$	
	Correction factor	Rectangular	0.52 cm	$L_{ m opt}$		1	
	Pressure gauge	Rectangular	0.029 kPa		$-\frac{x}{P}$	ı	
Pressure P	Difference between cells	Rectangular	0.017 kPa	0.034 kPa		$3.37 \times 10^{-4} x$	
Town one Arms T	Temperature probe	Rectangular	0.03 K	0.07 K	<u>x</u>	$2.29 \times 10^{-4}x$	
Temperature T	Temperature gradient	Rectangular	0.058 K	0.07 K	T	2.29 × 10 x	
Ratio of intensities D	Scaler resolution	Rectangular	$8 \times 10^{-6}$	$1.4 \times 10^{-5}$	$\frac{x}{D \ln(D)}$	0.28	
	Repeatability	Triangular	$1.1 \times 10^{-5}$		$D\ln(D)$		
Absorption Cross section $\sigma$	Hearn value		$1.22 \times 10^{-19}$ cm <sup>2</sup> /molecule	$1.22 \times 10^{-19}$ cm <sup>2</sup> /molecule	$-\frac{x}{\alpha}$	$1.06 \times 10^{-2} x$	

As explained in the protocol of the comparison, following this budget the standard uncertainty associated with the ozone amount-of-substance fraction measurement with the BIPM SRPs can be expressed as a numerical equation (numerical values expressed as nmol/mol):

$$u(x) = \sqrt{(0.28)^2 + (2.92 \cdot 10^{-3} x)^2}$$
 (6)

#### 12.5. Covariance terms for the common reference BIPM-SRP27

As explained in section 14, correlations in between the results of two measurements performed at two different ozone amount-of-substance fractions with BIPM-SRP27 were taken into account using the software OzonE. Details about the analysis of the covariance can be found in the protocol. The following expression was applied:

$$u(x_i, x_j) = x_i \cdot x_j \cdot u_b^2 \tag{7}$$

where:

$$u_{b}^{2} = \frac{u^{2}(T)}{T^{2}} + \frac{u^{2}(P)}{P^{2}} + \frac{u^{2}(L_{opt})}{L_{opt}^{2}}$$
(8)

The value of  $u_b$  is given by the expression of the measurement uncertainty:  $u_b = 2.92 \times 10^{-3}$ .

#### 12.6. Condition of the CHMI SRP17

Compared to the original design, the CHMI SRP17 has been modified to deal with the two biases revealed in [4]. In August 2007, an "SRP upgrade kit" was installed by NIST, as already described in a previous comparison report [6].

#### 12.7. Uncertainty budget of the CHMI SRP17

The uncertainty budget for the ozone mole fraction in dry air *x* measured by the CHMI standard SRP17 in the nominal range 0 nmol/mol to 500 nmol/mol is given in Table 2.

Following this budget, as explained in the protocol of the comparison, the standard uncertainty associated with the ozone mole fraction measurement with the CHMI SRP17 can be expressed as a numerical equation (numerical values expressed as nmol/mol):

$$u(x) = \sqrt{(0.28)^2 + (2.92 \cdot 10^{-3} x)^2}$$
 (9)

No covariance term for the CHMI standard SRP17 was included in the calculations.

Table 2: SRP17 uncertainty budget

		Uncertainty $u(y)$				contribution
Component (y)	Source	Distribution	Standard Uncertainty	Combined standard uncertainty $u(y)$	$c_i = \frac{\partial x}{\partial y}$	to $u(x)$ $ c_i  \cdot u(y)$ nmol/mol
Ontical Dath	Measurement Scale	Rectangular	0.005 cm		х	
Optical Path $L_{opt}$	Variability	Rectangular	0.004 cm	0.52 cm		$2.89 \times 10^{-3} x$
	Divergence	Rectangular	0.52 cm		$L_{_{opt}}$	
	Pressure gauge	Rectangular	0.029 kPa		$-\frac{x}{P}$	
Pressure P	Difference between cells	Rectangular	0.017 kPa	0.034 kPa		$3.37 \times 10^{-4} x$
Town one Arms T	Temperature probe	Rectangular	0.03 K	0.07 K	$\frac{x}{\pi}$	2.29×10 <sup>-4</sup> x
Temperature T	Temperature gradient	Rectangular	0.058 K	0.07 K	T	2.29×10 x
Ratio of intensities D	Scaler resolution	Rectangular	8×10 <sup>-6</sup>	1.4×10 <sup>-5</sup>	$\frac{x}{DL(D)}$	0.28
	Repeatability	Triangular	1.1×10 <sup>-5</sup>		$D\ln(D)$	
Absorption Cross section $\alpha$	Hearn value		1.22×10 <sup>-19</sup> cm <sup>2</sup> /molecule	1.22×10 <sup>-19</sup> cm²/molecule	$-\frac{x}{\alpha}$	1.06×10 <sup>-2</sup> x

#### 13. Measurement results and uncertainties

Details of the measurement results, the measurement uncertainties and the standard deviations at each nominal ozone amount-of-substance fraction are provided in appendix (form BIPM.QM-K1-R1-CHMI-17).

#### 14. Analysis of the measurement results by generalised least-square regression

The relationship between the national and reference standards was first evaluated with a generalised least-square regression fit, using the software OzonE. This software, which is documented in a publication [7], is an extension of the previously used software B\_Least recommended by the ISO 6143:2001 [8]. It includes the possibility to take into account correlations between measurements performed with the same instrument at different ozone amount-of-substance fractions. It also facilitates the use of a transfer standard, by handling of unavoidable correlations, which arise since this instrument needs to be calibrated by the reference standard.

In a direct comparison, a linear relationship between the ozone amount-of-substance fractions measured by the instrument *i* and SRP27 is obtained:

$$x_i = a_0 + a_1 x_{SRP27} \tag{10}$$

The associated uncertainties on the slope  $u(a_1)$  and the intercept  $u(a_0)$  are given by OzonE, as well as the covariance between them and the usual statistical parameters to validate the fitting function.

#### 14.1. Least-squares regression results

The relationship between SRP17 and SRP27 is:

$$x_{SRP17} = 1.0026x_{SRP27} + 0.07 \tag{11}$$

The standard uncertainties on the parameters of the regression are  $u(a_1) = 0.0033$  for the slope and  $u(a_0) = 0.22$  nmol/mol for the intercept. The covariance between the two parameters is  $cov(a_0, a_1) = -2.04 \times 10^{-4}$ .

The least-squares regression results confirm that a linear fit is appropriate, with a sum of the squared deviations (SSD) of 2.11 and a goodness of fit (GoF) equals to 0.63.

To assess the agreement of the standards using equations 11 and 12, the difference between the calculated slope value and unity, and the intercept value and zero, together with their measurement uncertainties need to be considered. In this comparison, the value of the intercept is not consistent with an intercept of zero, considering the uncertainty in the value of this parameter; i.e  $|a_0| < 2u(a_0)$ , and the value of the slope is consistent with a slope of 1; i.e.  $|1-a_1| < 2u(a_1)$ .

#### 15. Degrees of equivalence

Degrees of equivalence are calculated at two nominal ozone amount-of-substance fractions among the twelve measured in each comparison, in the range from 0 nmol/mol to 500 nmol/mol: 80 nmol/mol and 420 nmol/mol. These values correspond to points number 3 and 4 recorded in each comparison. As an ozone generator has limited reproducibility, the ozone amount-of-substance fractions measured by the ozone standards can differ from the nominal values. However, as stated in the protocol, the value measured by the common reference SRP27 was expected to be within  $\pm 15$  nmol/mol of the nominal value. Hence, it is meaningful to compare the degree of equivalence calculated for all the participants at the same nominal value.

#### 15.1. Definition of the degrees of equivalence

The degree of equivalence of the participant i, at a nominal value  $x_{nom}$  is defined as:

$$D_i = x_i - x_{\text{SRP27}} \tag{12}$$

where  $x_i$  and  $x_{SRP27}$  are the measurement result of the participant i and of SRP27 at the nominal value  $x_{nom}$ .

Its associated standard uncertainty is:

$$u(D_i) = \sqrt{u_i^2 + u_{SRP27}^2} \tag{13}$$

where  $u_i$  and  $u_{SRP27}$  are the measurement uncertainties of the participant i and of SRP27 respectively.

#### 15.2. Values of the degrees of equivalence

The degrees of equivalence and their uncertainties calculated in the form BIPM.QM-K1-R1-CHMI-17 are reported in the table below. Corresponding graphs of equivalence are displayed in Figure 1. The expanded uncertainties are calculated with a coverage factor k = 2.

Table 3: degrees of equivalence of the CHMI at the ozone nominal amount-of-substance fractions 80 nmol/mol and 420 nmol/mol

Nominal value / (nmol/mol)	x <sub>i</sub> / (nmol/mol)	u <sub>i</sub> / (nmol/mol)	x <sub>SRP27</sub> /(nmol/mol)	u <sub>SRP27</sub> /(nmol/mol)	$D_i/$ (nmol/mol)	$u(D_i)$ / (nmol/mol)	$U(D_i)$ / (nmol/mol)
80	79.12	0.36	79.00	0.36	0.12	0.51	1.03
420	416.82	1.25	415.32	1.24	1.50	1.76	3.53

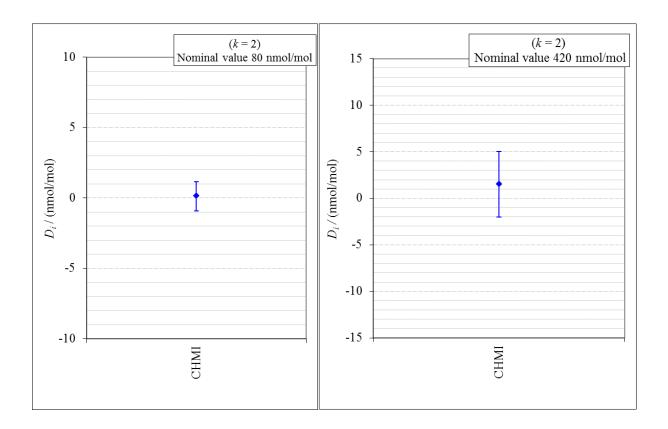


Figure 1: degrees of equivalence of the CHMI at the two nominal ozone amount-ofsubstance fractions 80 nmol/mol and 420 nmol/mol

The degrees of equivalence between the CHMI standard and the common reference standard BIPM SRP27 indicate good agreement between the standards. A discussion on the relation between degrees of equivalence and CMC statements can be found in [1].

#### 16. History of comparisons between BIPM SRP27, SRP28 and CHMI SRP17

Results of the previous comparisons performed with CHMI since 2004 are displayed in Figure 2 together with the results of this comparison. The slopes  $a_1$  of the linear relation  $x_i = a_0 + a_1 x_{\text{SRP27}}$  are represented together with their associated uncertainties calculated at the time of each comparison. Results of comparisons performed before 2009 have been corrected to take into account the changes in the reference BIPM-SRP27 described in [5], which explains the larger uncertainties associated with the corresponding slopes. Figure 2 shows that all standards included in these comparisons stayed in close agreement.

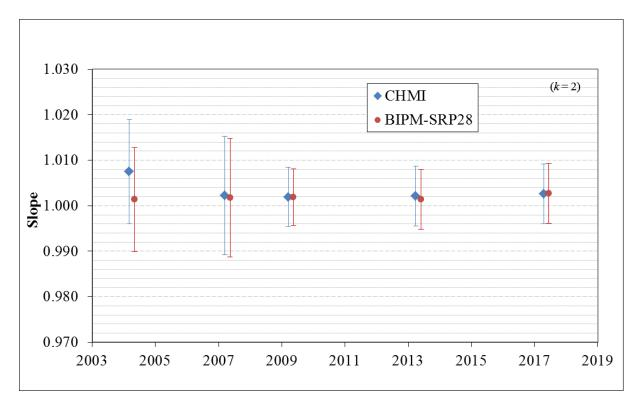


Figure 2: Results of previous comparisons between SRP27, SRP28 and CHMI-SRP17 realised at the BIPM. Uncertainties are calculated at k=2, with the uncertainty budget in use at the time of each comparison.

#### 17. Summary of previous comparisons included in BIPM.QM-K1

The comparison with CHMI is the sixth one in the 2017-2020 round of BIPM.QM-K1. An updated summary of BIPM.QM-K1 results can be found in the BIPM key comparison database: <a href="http://kcdb.bipm.org/appendixB/">http://kcdb.bipm.org/appendixB/</a>.

#### 18. Conclusion

For the fourth time since the launch of the ongoing key comparison BIPM.QM-K1, a comparison has been performed between the ozone national standard of the Czech Republic maintained by the CHMI and the common reference standard of the key comparison maintained by the BIPM. The instruments have been compared over a ozone amount-of-substance fraction range from 0 nmol/mol to 500 nmol/mol. Degrees of equivalence of this comparison indicated very good agreement between the two standards.

#### 19. References

[1] Viallon J., Moussay P., Esler M., Wielgosz R., Bremser W., Novák J., Vokoun M., Botha A., Janse Van Rensburg M., Zellweger C., Goldthorp S., Borowiak A., Lagler F., Walden J., Malgeri E., Sassi M.P., Morillo Gomez P., Fernandez Patier R., Galan Madruga D., Woo J.-C., Doo Kim Y., Macé T., Sutour C., Surget A., Niederhauser B., Schwaller D., Frigy B., Györgyné Váraljai I., Hashimoto S., Mukai H., Tanimoto H., Ahleson H.P., Egeløv A., Ladegard N., Marsteen L., Tørnkvist K., Guenther F.R., Norris J.E., Hafkenscheid T.L., Van Rijn M.M., Quincey P., Sweeney B., Langer S., Magnusson B., Bastian J., Stummer V., Fröhlich M., Wolf A., Konopelko L.A., Kustikov Y.A. and Rumyanstev D.V., 2006, PILOT STUDY: International

- Comparison CCQM-P28: Ozone at ambient level, *Metrologia*, <u>43, Tech. Suppl.</u>, 08010
- [2] Paur R.J., Bass A.M., Norris J.E. and Buckley T.J. 2003 Standard reference photometer for the assay of ozone in calibration atmospheres *Env. Sci. Technol.* **NISTIR 6369**, 25 pp
- [3] ISO 13964 : 1996 Ambient air Determination of ozone Ultraviolet photometric method (International Organization for Standardization)
- [4] Viallon J., Moussay P., Norris J.E., Guenther F.R. and Wielgosz R.I., <u>2006</u>, A study of systematic biases and measurement uncertainties in ozone mole fraction measurements with the NIST Standard Reference Photometer, *Metrologia*, <u>43</u>, 441-450
- [5] Viallon J., Moussay P., Idrees F. and Wielgosz R.I. 2010 Upgrade of the BIPM Standard Reference Photometers for Ozone and the effect on the on-going key comparison BIPM.QM-K1 **Rapport BIPM-2010/07**, 16 pp
- [6] Viallon J., Moussay P., Wielgosz R.I., Novák J. and Vokoun M., <u>2008</u>, Final report of the on-going key comparison BIPM.QM-K1: Ozone at ambient level, comparison with CHMI, 2007, *Metrologia*, <u>45</u>, *Tech. Supl.*, 08005
- [7] Bremser W., Viallon J. and Wielgosz R.I., <u>2007</u>, Influence of correlation on the assessment of measurement result compatibility over a dynamic range, *Metrologia*, **44**, 495-504
- [8] ISO 6143: 2001 Gas analysis Comparison methods for determining and checking the composition of calibration gas mixtures (International Organization for Standardization)

# Appendix 1 - Form BIPM.QM-K1-R1-CHMI-17

See the following pages.

# OZONE COMPARISON RESULT - PROTOCOL A - DIRECT COMPARISON

Participating institute information					
Institute	СНМІ				
Address	Na Sabatce 17 143 06 Praha 4 Czech Republic				
Contact	Miroslav Vokoun				
Email	vokoun@chmi.cz				
Telephone	+420244033451				

Instruments information						
Reference Standard National Standard						
Manufacturer	NIST	NIST				
Type	SRP	SRP				
Serial number	SRP27	SRP17				

	Content of the report				
page 1	general informations				
page 2	comparison results				
page 3	measurements results				
page 4	comparison description				
page 5	uncertainty budgets				

## comparison reference standard (RS) - national standard (NS)

Operator	F. Idrees	Location	BIPM/Room CHEM09
Comparison begin date / time	19/09/2017 13:00	Comparison end date / time	20/09/2017 09:30

#### **Comparison results**

**Equation** 

$$x_{NS} = a_{NS,RS} x_{RS} + b_{NS,RS}$$

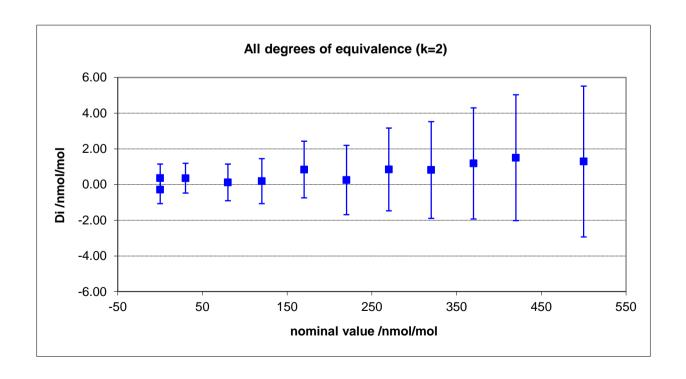
#### Least-square regression parameters

	a <sub>TS,RS</sub>	u (a <sub>TS,RS</sub> )		u (b <sub>TS,RS</sub> ) (nmol/mol)	<i>u</i> ( <i>a</i> , <i>b</i> )
ĺ	1.0026	0.0033	0.07	0.22	-2.04E-04

(Least-square regression parameters will be computed by the BIPM using the sofwtare OzonE v2.0)

# Degrees of equivalence at 80 nmol/mol and 420 nmol/mol:

Nom value	$D_{\rm i}$	<i>u</i> ( <i>D</i> <sub>i</sub> )	$U(D_{\rm i})$
(nmol/mol)	(nmol/mol)	(nmol/mol)	(nmol/mol)
80	0.12	0.51	1.03
420	1.50	1.76	3.53



Measurement results						
	Reference Standard (RS)			ference Standard (RS) National standard		
Nominal value			u(x <sub>RS</sub> ) nmol/mol	x <sub>NS</sub> s <sub>NS</sub> nmol/mol nmol/m		u(x <sub>NS</sub> ) nmol/mol
0	-0.29	0.18	0.28	0.06	0.19	0.28
420	415.32	0.16	1.24	416.82	0.23	1.25
370	363.79	0.29	1.10	364.97	0.50	1.10
270	263.62	0.19	0.82	264.46	0.16	0.82
170	166.67	0.14	0.56	167.51	0.25	0.56
220	214.67	0.29	0.69	214.92	0.34	0.69
120	118.70	0.33	0.45	118.89	0.20	0.45
80	79.00	0.34	0.36	79.12	0.21	0.36
320	313.25	0.26	0.96	314.07	0.20	0.96
30	31.00	0.33	0.29	31.36	0.29	0.29
500	501.92	0.24	1.49	503.22	0.17	1.50
0	0.32	0.28	0.28	0.04	0.24	0.28

	Degrees of Equivalence							
Point	Nom value	$D_{\mathrm{i}}$	$u(D_i)$	$U(D_i)$				
Number	(nmol/mol)	(nmol/mol)	(nmol/mol)	(nmol/mol)				
1	0	0.36	0.40	0.79				
2	420	1.50	1.76	3.53				
3	370	1.18	1.56	3.11				
4	270	0.85	1.16	2.32				
5	170	0.84	0.80	1.59				
6	220	0.25	0.97	1.94				
7	120	0.19	0.63	1.26				
8	80	0.12	0.51	1.03				
9	320	0.81	1.35	2.71				
10	30	0.35	0.42	0.83				
11	500	1.29	2.11	4.23				
12	0	-0.28	0.40	0.79				

Covariance terms in between two measurement results of each standard

Equation  $u(x_i, x_j) = \alpha \cdot x_i \cdot x_j$ 

Value of  $\alpha$  for the reference standard 8.50E-06 Value of  $\alpha$  for the national standard 0.00E+00

Compariso	n conditions
Ozone generator manufacturer	Environics
Ozone generator type	Model 6100
Ozone generator serial number	3128
Room temperature(min-max) / °C	21.3 - 23.9
Room pressure (min-max) / hpa	1013.2 - 1013.5
Zero air source	compressor + BekoKAT + dryer+ aadco 737-R
Reference air flow rate (L/min)	15
Sample flow rate (L/min)	10
Instruments stabilisation time	> 8 hours
Instruments acquisition time /s (one measurement)	5 s
Instruments averaging time /s	5 s
Total time for ozone conditioning	12 hours
Ozone mole fraction during conditioning	860 nmol/mol
Comparison repeated continously (Yes/No)	Yes
If no, ozone mole fraction in between the comparison	on repeats ***
Total number of comparison repeats realised	11
Data files names and location	\\chem83\D:\P-Data\Gas\2017\C-A1.1.1\Data\SRP\2017
c170919001.xls to c170919011.xls	

# Instruments checks and adjustments

# **Reference Standard**

ı	As written in the procedure BIPM/CHEM-T-05
ı	AS written in the procedure birly/Chew-1-05
ı	·
ı	
ı	
ı	
ı	
ı	
ı	
ı	
ı	
ı	
ı	
ı	
ı	
ı	
ı	
ı	
ı	
ı	
ı	
ı	
ı	
ı	
ı	
ı	
ı	
ı	
ı	
ı	
ı	

# **National Standard**

Page 4

118

#### **Uncertainty budgets (description or reference)**

#### **Reference Standard**

BIPM-SRP27 uncertainty budget is described in the protocol of this comparison: document BIPM.QM-K1 protocol, date 10 Januray 2007, available on BIPM website. It can be summarised by the formula:

$$u(x) = \sqrt{(0.28)^2 + (2.92 \cdot 10^{-3} x)^2}$$

## National Standard

As described in NIST report of analysis delivered on 1 September 2007. The budget can be summarised by the formula:

$$u(x) = \sqrt{(0.28)^2 + (2.92 \cdot 10^{-3} x)^2}$$

Page 5