Report on SP-MIKES fibre link

Kenneth Jaldehag, SP 19th CCTF, BIPM 13-14 September 2012

SP – MIKES link

- Three sites involved: SP, MIKES, and intermediate site STUPI
- Three networks involved: SUNET, FUNET, and NORDUNET

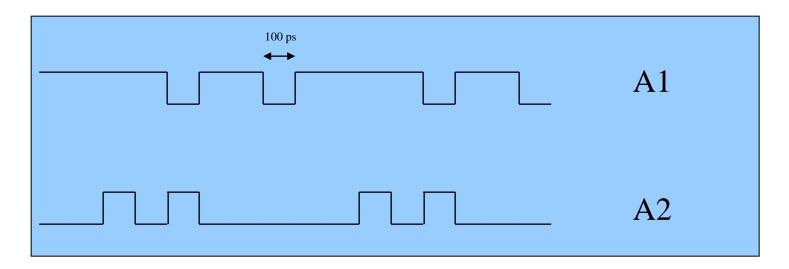


Description of method

- The method is based on passive listening and detection of SDH frame headers
- Presently using an OC-192/STM-64 connection between core IP-routers at a nominal bit rate of 9953 Mbit/s
- In practice with minor adjustments applicable to any STM line rate or packet-based data transmission network

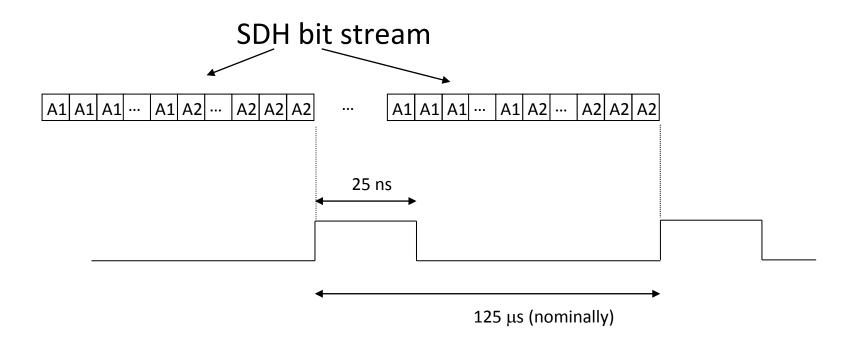
SDH – Physical layer

- Built on frames, each 125 μs long (nominal)
 - Local oscillator (OCXO) in Router
- Each frame consists of header and payload
- Each header starts with unique binary sequence (frame alignment bytes)
 - In STM-64 (10 Gbit/s):
 192 A1 bytes (11110110) followed by 192 A2 bytes (00101000)

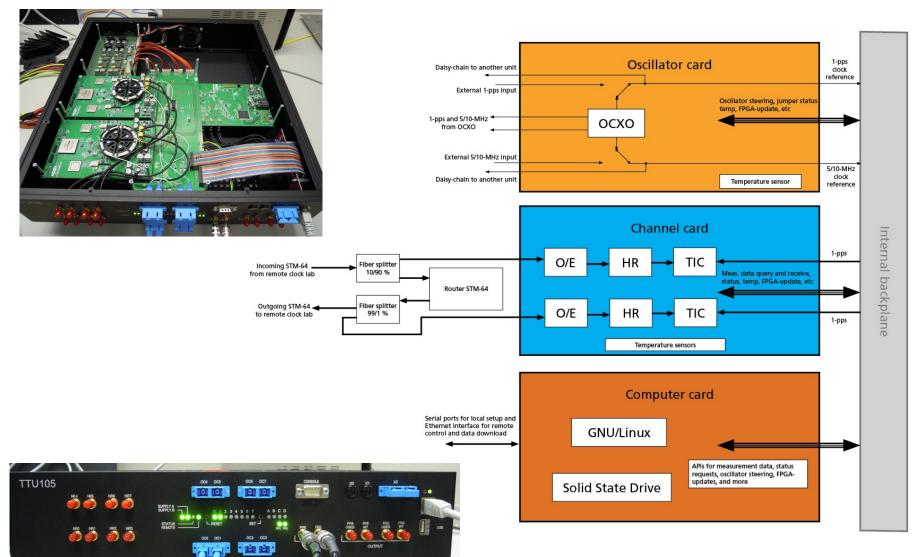


Pulse generation

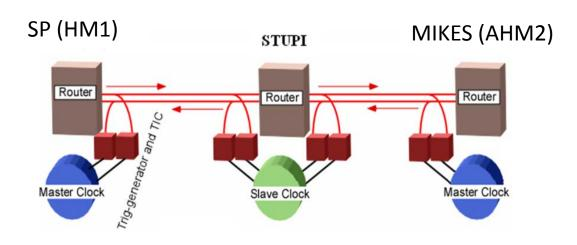
 Electrical pulse generated after each sequence of A1 and A2 bytes using "header recognizer"

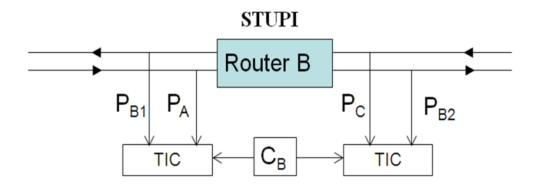


Hardware - TTU



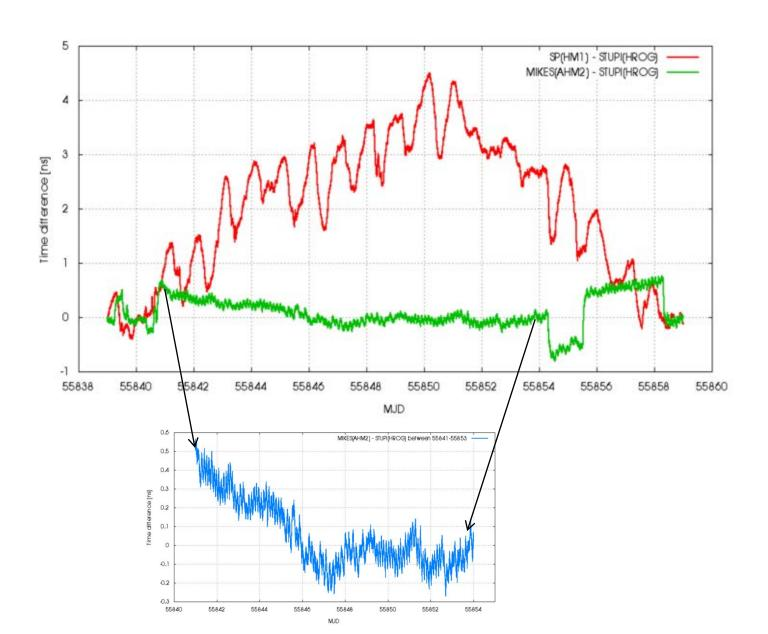
SP - STUPI - MIKES link





Calculate time delays (P_A - P_{B2}) and (P_C - P_{B1}) using slave clock C_B

Some results: Time difference



Stability analysis

